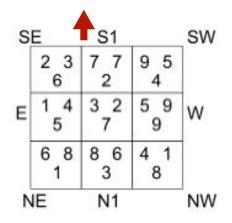
## **PERIOD 7 HOUSE PLANS**



S	E	S2		SW
	4 1 6	8 6	6 8	
Ε	5 9 5	3 2 7	1 4 9	w
	9 5 1	7 7 3	2 3	
N	ΙE	N2		NW

S	E	S3		SW
	4 1 6	8 6 2	6 8 4	
Ε	5 9 5	3 2 7	1 4	w
8	9 5 1	7 7 3	2 3	
N	ΙE	N3		NW

KAN house: Sitting N1, Facing S1: 157.5° - 172.5°

KAN house: Sitting N2, Facing S2: 172.5° - 187.5°

KAN house: Sitting N3, Facing S3: 187.5° - 202.5°

S		SW1		W
	5 9 2	7 7 4	3 2	
SE	9 5 6	1 4 7	2 3 8	NW
Ī	8 6 5	4 1 1	6 8 3	
E		NE1		N

S	39	SW2		W
	6 8	4 1 4	8 6	
SE	2 3 6	1 4 7	9 5 8	NW
	3 <sub>2</sub>	7 7 1	5 9 3	
E		NE2		N

S		SW3		W
	6 8	4 1	8 6 9	
SE	2 3 6	1 4 7	9 5 8	NW
	3 2 5	7 7	5 9 3	
E		NE3		N

GEN house: Sitting NE1, Facing SW1: 202.5° - 217.5°

GEN house: Sitting NE2, Facing SW2: 217.5° - 232.5°

GEN house: Sitting NE3, Facing SW3: 232.5° - 247.5°

S	W	W1		NW
	2 <sub>6</sub>	7 2	6 1 8	
s	9 4	5 9 7	1 5 3	N
	4 8 6	3 7 5	8 3	
SE		E1		NE

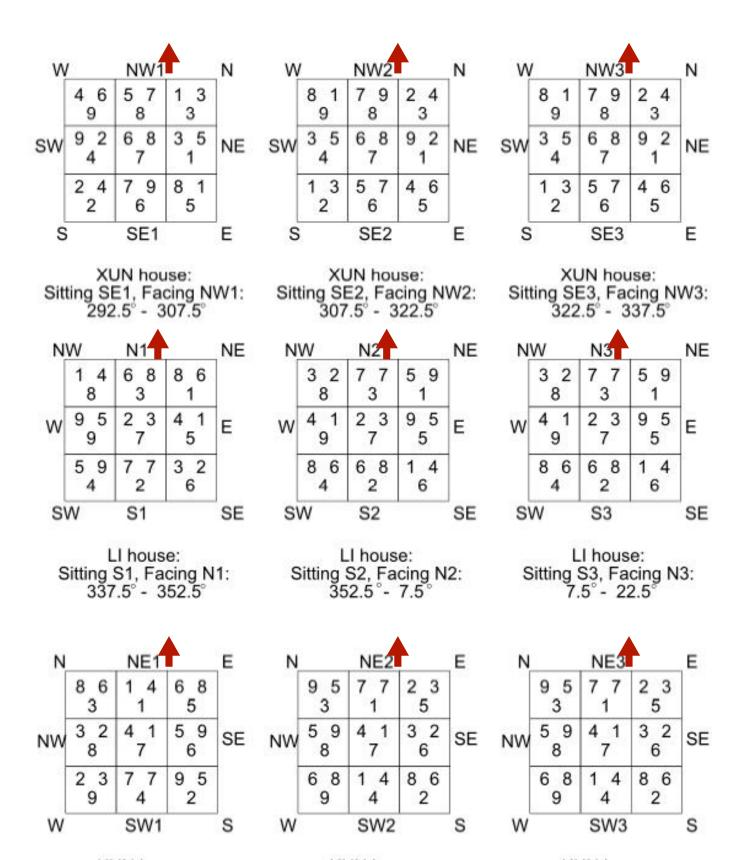
S	W	W2		NW
	8 3 4	3 7	4 8	
s	1 5 2	5 9 7	9 4	N
	6 1 6	7 2 5	2 6 1	
SE		E2		NE

S	W	W3		NW
	8 3 4	3 7 9	4 8 8	
s	1 5 2	5 9 7	9 4	N
	6 1 6	7 2 5	2 6 1	
SE		E3		NE

ZHEN house: Sitting E1, Facing W1: 247.5° - 262.5°

ZHEN house: Sitting E2, Facing W2: 262.5° - 277.5°

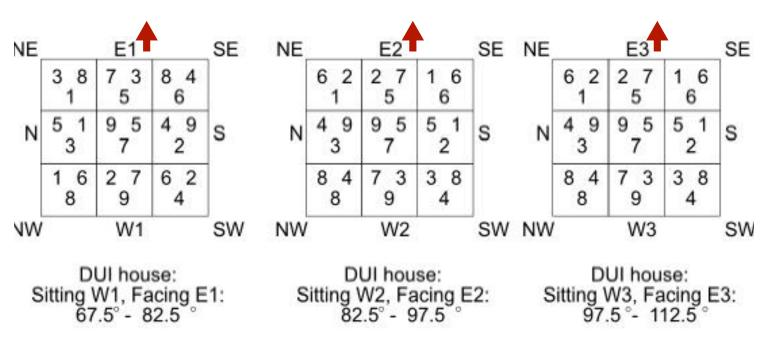
ZHEN house: Sitting E3, Facing W3: 277.5° - 292.5°

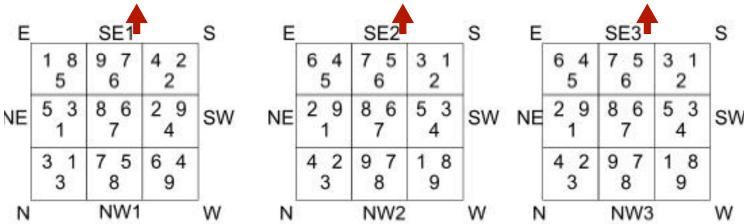


KUN house: Sitting SW1, Facing NE1: 22.5°- 37.5°

KUN house: Sitting SW2, Facing NE2: 37.5° - 52.5°

KUN house: Sitting SW3, Facing NE3: 52.5° - 67.5°





QIAN house: Sitting NW1, Facing SE1: 112.5° - 127.5°

QIAN house: Sitting NW2, Facing SE2: 127.5° - 142.5°

QIAN house: Sitting NW3, Facing SE3: 142.5° - 157.5°